

Step by Step Gulde to Skin Care & Color



The Anew Guide to choosing skin care

CHECK OFF YOUR AGING CONCERNS

facial lines	none or very few fine lines	more pronounced lines & wrinkles	wrinkles & deep expression lines
skin tone & discolor- ation	even & uniform skin tone	uneven skin tone	unhealthy looking skin tone & dark age spots
skin texture	mostly smooth & even skin	uneven texture	uneven, rough & very dry skin
firmness	■ firm & elastic skin	less firmness	sagging & loss of cushion & volume

CHOOSE AN ANTI-AGING MOISTURIZER THAT'S RIGHT FOR YOU

The most important part of getting younger-looking skin is selecting the right anti-aging moisturizer. From the questions above discover the Anew moisturizer that's perfect for you.

IF MOST OF YOUR CONCERNS ARE:



25+ OR EARLY SIGNS OF AGING

Use RETROACTIVE+ Youth Extending Cream SPF 25 Day and RETROACTIVE+ Youth Extending Cream Night to fight early signs of aging, and improve the look of dullness and fine lines.



35+ OR MODERATE SIGNS OF AGING

Use FORCE Triple Lifting Day Cream SPF 15 and FORCE Triple Lifting Night Cream to help skin's texture appear smoother, reduce the look of wrinkles, and help skin look visibly firmer/lifted.



45+ OR ADVANCED SIGNS OF AGING

Use ULTIMATE Age Defying Day Cream SPF 25 and **ULTIMATE Age Defying Night Cream** to restore the look of natural volume and cushion, fade dark age spots and reduce the appearance of deep wrinkles.



ANEW!

CHECK OFF THE **TARGETED ANTI-AGING**CONCERNS YOU HAVE

ANTI-AGING CONCERN **ANEW TREATMENT** CLINICAL Advanced Wrinkle Corrector deep facial wrinkles over time, improves the look of fine lines & deep wrinkles by up to 50%* ☐ sagging & loss CLINICAL ThermaFirm Face Lifting Cream of firmness light cream for tighter, firmer more lifted-looking skin in 3 days!** **CLINICAL Instant Face Lift** ☐ sagging & loss of firmness light serum gives skin the look of an "instant lift" that lasts ☐ rough texture, CLINICAL Advanced Dermabrasion System 100% of users showed improved dullness & lines texture, clarity and skin tone*** ☐ discoloration & CLINICAL Advanced Retexturizing Peel peels away dullness and visible signs uneven skin tone of damage for healthier-looking skin □ vertical lines CLINICAL Plump & Smooth Lip System plumps as it smoothes fine lines & thinning lips around lips expression CLINICAL Deep Crease lines Concentrate with Bo-Hylurox™ helps reduce the appearance of visible crow's feet & frown lines advanced signs of aging — **ULTIMATE** Age Defying Elixir loss of density & cushion, in 3 days, skin feels more elastic, with natural volume and bounce**** deep lines & dark age spots

^{*} Based on a clinical visual-grading test after 12 weeks of use.

^{**} Based on women who saw an improvement in a consumer perception study.

^{***} Based on a dermatologist-supervised clinical study.

^{****} Based on a consumer perception study.

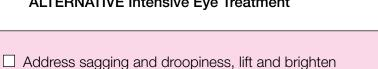
Step 3 SELECT AN EYE TREATMENT BASED ON YOUR ANTI-AGING CONCERNS

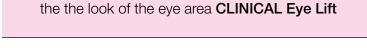
CHECK OFF THE EYE AREA BENEFITS YOU WANT

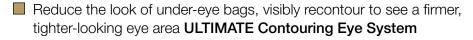
■ Reduce the look of puffiness and fine lines RETROACTIVE+ Repair Eye Serum



☐ Fade dark circles for brighter-looking skin around the eyes ALTERNATIVE Intensive Eye Treatment









HOW to use the products in your anew regimen

a.m. REGIMEN

- FIRST cleanse with Retroactive+ 2-in-1 Cleanser
- APPLY the targeted Clinical or Ultimate treatments you selected
- **NEXT** apply your anti-aging moisturizer formulated with SPF for day
- **FOLLOW** with your eye treatment
- FINISH with Anew anti-aging makeup

TIP!

When using more than one treatment, apply the lightest weight first.

Then layer on the thicker product.

p.m. REGIMEN

- FIRST cleanse with Retroactive+ 2-in-1 Cleanser
- APPLY the targeted treatments you selected
- FOLLOW with your anti-aging night moisturizer
- **FINISH** with your eye treatment



Your Color Guide to a more beautiful you

10 EASY STEPS TO A FLAWLESS FACE

Step Foundation.

- Evens out skin tone
- Provides a smooth surface for other makeup products
- Test several shades on your upper jaw line
- The right shade will disappear on your skin
- Find the right form by skin type:
 - Normal, combination or dry skin = Liquid or cream foundation
 - Oily skin = Powder foundation



□ LIGHT



























Amber







Nutmeg

Natural







AVON FOUNDATION PORTFOLIO

PRODUCT	BENEFIT	
Ideal Shade Liquid Foundation	Featherlight. Matches skin tone. Medium coverage.	
Ideal Shade Cream to Powder	Foundation, concealer and powder in one. Medium to full coverage.	
Ideal Shade Smooth Mineral Makeup	Free of irritants. Good for all skin types.	
Perfect Wear All Day Comfort Foundation	Transfer resistant. Lasts up to 12 hours.	
Beyond Color Mousse Foundation	Matte finish. Diminishes the appearance of fine lines.	
Anew Beauty Age Transforming Foundation	Instant reduction in the appearance of fine lines	

FACE Step 2 Concealer.

- Covers up imperfections, blemishes, and under-eye circles
- Apply to trouble spots and blend gently
- Choose one shade lighter than your skin tone
- Available in stick and cream

Step3 Powder

- Sets foundation and concealer
- Gives skin a finished look
- Pressed powder eliminates shine around T-zone
- Loose powder is to be used with a powder brush
- Available in pressed and loose powder



- Adds color and glow to the face
- Look for a color that is close to your natural skin tone
- How to apply:
 - Smile to see where cheeks look pronounced
 - Apply on center of cheeks
- Available in powder and cream









PRODUCT	BENEFIT
Ideal Shade Smooth Mineral Makeup	Free from irritantsGood for all skin typesMedium coverage
Mineral Eyeshadow	Super fine pigmentsBlends smoothlyLoose powder
Mineral Blush	Natural radiant color

EYES

Step 5 Eyeshadow

- Accents and defines the shape of the eye
- Eyes are the focal point of your face
- Choose a shade that complements your eye color:
 - Brown eyes: purple, green, bronze and gold
 - Blue eyes: copper, gold, violet
 - Green eyes: shades of brown and purple
- Available in an eye shadow stick, pencil and powder



Quick & easy: A wash of color all over.



Classic: Blend in a darker shade.



Dramatic: Add a darker shade along upper lash line.

Step 6 Eyeliner.

- Enhances the shape and natural color of the eyes
- Apply as close to the lash line as possible
- Apply across entire upper lid and only on outer half of lower lid
- Can be bold and well defined or soft and smudgy
- Available in pencil, retractable and liquid eyeliner

Step Brow Pencil

- Eyebrows are a frame for your eyes and face
- Tweeze any stray hairs
- Brow pencil defines and shapes the brows
- Use pencil that matches your hair color
- Brush brows with a dry mascara wand

Step8 Mascara

- Makes lashes appear longer, thicker and darker
- Makes eyes look bigger and more awake
- Different mascaras enhance volume, length, curl or definition
- Select the feature that is most important for you
- Black mascara never goes out of style
- Apply from base to tip



Eyeliner: Apply as close to lash line as possible.



Brow Pencil: Define and shape brows.



Mascara: Apply from base to tip.

AVON MASCARA PORTFOLIO

BRAND	CLAIMS	BENEFIT
SuperFULL	Up to 5x Volume with no clumps	VOLUMIZING
SuperShock	Up to 12X volume, the look of 2 steps in one	SUPER VOLUME
Uplifting	75% lash length & 100% lash lift	LENGTHENING
Astonishing Lengths	Lash Extender technology, makes lashes appear 65% longer	LENGTHENING
Daring Definition Mousse	Extremely dark, defined lashes! Weightless	DEFINING
Daring Curves	65% curlier, 400% thicker, 12 hour hold	CURLING
Wash Off Waterproof	Flawless lashes in heat, rain or at the pool.	WATERPROOF

LIPS

Step 9 Lip Liner.

- Defines the shape of your lips
- Prevents lipstick from feathering or bleeding
- Helps lip color lasts longer

Step 1 O Lipstick

- Instantly brightens your face
- Colors, defines, shapes and protects lips
- Find the perfect shade
- Find the perfect shade by selecting the correct color family



SIX COLOR FAMILIES





AVON **LIP** PORTFOLIO

BRAND	BENEFIT	
Glazewear	Full color liquid lip gloss • Our number 1 selling lip gloss	
Ultra Color Rich	Rich color in multiple finishes • Number 1 selling lipstick	
Perfect Wear	All-Day Comfort Lipstick SPF 12 ● Transfer-resistant	
Beyond Color	Plumping Lipcolor SPF 15 with double the retinol	
UCR Mousse Lipstick	Moisturizes and conditions for full, shapely lips	
Pro-To-Go	Shiny color • Moisturizes & Treats • Flip top packaging	